
Migration & Settler Narrative & Film



Project

In our collaborative unit with English 9, Social Studies 9 and Independent Studies 9, you will be researching your ancestor's migration and settler history. You will find out about what drew your ancestors to live in Canada and how this narrative is significant to your life today. Then, you will create your own mini film documentary that we will showcase in front of an audience.

Process:

- Understand what a film is and how it's different from other pieces of narrative expression.
- Find out who was the first person from your ancestors to settle in Canada and why they migrated to Canada. (If you choose to interview anyone, please record (notes or otherwise) after you have asked them for permission to publish their answers.)
- Find artefacts (such as photos) and other information about the migration history of your family.
- Identify the homeland and larger immigrant group your ancestors would be a part of. Be as specific as necessary: eg. Filipino-Chinese Canadians from Philippines, Chinese Canadians from Hong Kong, Indo-Canadians from India, Indo-Canadians from England.
- Gather reliable and appropriate research about the experience of your family's larger immigrant group (Research Note Sheet)
- Create an Annotated Bibliography that justifies your reasoning and explanation of your chosen resources
- Tell the story of your family along with the common and historical experience of the larger immigrant group.
- Complete the brainstorming and research sheets below and add any specific details.
- Using all of your notes, fill out the story map in detail.
- Choose the order in which you will address the elements of your story map. Making sure you have included the elements of a film narrative.
- Answer the question in paragraph form: What is the importance of sharing ancestral and generational narratives? Support your opinion with evidence that you found while making this film.


Deadlines:

Artefacts	<u>On going</u>	Film Deadline	<u>Tues February 25th</u>
Video Analysis	<u>February 7th & 19th</u>		<u>Friday March 6th</u>
Research Notes	<u>February 19th</u>		<u>Friday March 6th</u>
Brainstorm	<u>Friday February 21st</u>		<u>April 6th and 7th</u>
 Brainstorm Story map Paragraph 		BrainstormResearch	Studies: Peer Evaluation

Editing Goals: March 2, 4, 6

during Social Studies 9, English 9 and Independent Studies blocks

- 1. Gather and organize all files in a timeline -based on story map (2 blocks) a. Make a list of things you still might need
- 2. Adding B-Roll footage (2 blocks)
- 3. Adding all audio files (1 block)
- 4. Adding music overlay and text overlay (1 block)
- 5. Polishing and Exporting Files (1 block)
- 6. Testing out on project, the audio and final touches (1 block)




REMEMBER, Film Narratives require:

- ★ PURPOSE: what is the purpose of telling a narrative about the first person in your ancestry to migrate to Canada? What is your main message? How do you pull emotions through your narrative?
 - \circ Tone
 - Music
 - Pace: your voice and your events should be at an even pace, so that the viewers do not feel like it was a rush throughout. Documentaries tend to have a slower pace.
 - Film Techniques (use notes from Independent Studies)
- ★ SYMBOLISM: film narratives include artefacts that have meaning towards the story. They lead the direction of the narrative in the film and contribute to the purpose of the film.
- ★ STRUCTURE & FOCUS: the story considers the most important aspects of the event (3 Aspects) Include all three and have an in-depth focus on one/two of these parts. Lastly, your structure should include a conclusion
 - Beginning & Reasons of Migration
 - Middle & Experience of Migration/New Home
 - **Today** & Connection to identity and self. The intertwining of various cultures and traditions.
 - Conclusion ends with satisfaction or closure

★ STYLE:

https://nofilmschool.com/2015/09/nichols-6-modes-documentary-can-he lp-expand-your-storytelling

- ★ VOICE: your commentary should be about the person's experience as well as your own. (first person point of view)
- ★ REFLECTION: thoughts and feelings are revealed in order to excite the empathy of the reader. Remember that this narrative should connect to both you as a writer and to your audience.
- ★ LENGTH: the film will be a maximum of 3 minutes long. You do not need to be speaking for the whole 3-5 minutes.



Brainstorm & Research

Personal Information				
Full name:				
Birthdate:	Place of Birth:			
Places lived:	Education:			
Jobs held:	Family members (names, relations)			
Hobbies:	Appearance (fill this in on your own)			
Homeland & Larger Immigrant Group:				
Research Notes:				
 Guiding Questions: What was life like for your family's homeland & larger immigrant group? How did the Social, Economic, Religious, Cultural, Political conditions affect your immigrant group? What were the push and pull factors of your immigrant group that influenced their immigation? What were some of the experiences of your immigrant during their travels (immigration) to their new country/location How was your immigrant group received by the host country? What were some of the experiences of your immigrant group adjusting to their new home? What were some of the effect/impact? Think about historical wrongs, apologies/reparations. How did the arrival of new groups of immigrants affect Canadian identity? 				
Social Conditions:	Economic Conditions:			
Cultural Conditions: Political Conditions:	Religious Conditions:			

Push Factor:	Pull Factors:			
Experiences During Travel to New Country	Experiences Adjusting to New Country:			
(immigration):				
What are policies and ergenizations (both post an	d executive terrested at impriment around			
What are policies and organizations (both past and present) that are targeted at immigrant groups and what is their effect/impact? Think about historical wrongs, apologies/reparations.				
What other questions do you have about the larger immigrant group that your family is a part of?				
(list minimum 3 questions)				

Summary of the Migrant Story: (in point form, tell what happened)

Guiding Questions:

- What type of culture and generation did they grow up in?
- Why did they move and settle in Canada?
- What changed when they came to Canada? (ie: Did their job change?, How about their traditions?)
- Do they call themselves "Canadian" ?
- Were they happy in their home country?
- What did they do for a living?

People Involved: (Find out their name and			
describe them: appearance, character,			
characteristic actions or phrases)			
How does this story affect you (present and future)? What is your main message to your			

THIS STORY IS IMPORTANT BECAUSE...

MY PURPOSE IS... /MY MESSAGE IS..

What is something you cannot forget about	What do you want your audience to feel or
the knowledge of your ancestry?	believe after watching your film? (Be specific!)
What artefacts will you be using?	How will you represent these artefacts ?
	What do they symbolize?
Connection to self	

Connection to self

Guiding Questions:

- How does this migration story and research affect you?
- Do you call yourself Canadian?
- How has your ancestor's culture intertwined with your identity now?
- What is something you cannot forget about the knowledge of your ancestry?

Further Questions: List below questions and answers from your research on narrative and migration that wasn't included above. (Aim for at least 3)

Family Memoir Story Map

On a separate piece of paper please create a visual story map of your film. (You may do it digitally or on paper)

Here are some examples of a story map template:



Map your big ideas, leave room to revise and play around with other elements of narrative and film.

Make sure to include:

- BIG Ideas
- Photo/Drawing
- Details of the narrative that will be happening
- What type of style you will be using for the film in that moment (ex: portrait shot)
- Plot: setting, beginning, conclusion of the film
- Narration -what will you be talking about during this moment?

Significance

On a separate piece of paper please respond to this reflection question.

What is the importance of sharing ancestral and generational narratives? Support your opinion with evidence that you found while making this film.

Self Evaluation

On a separate piece of paper please take a look at the rubric below. For each category, respond to how you think you did within that category. Then answer these questions: What are the challenges you faced? How have you grown as a filmmaker? What ways can you improve?

SS Migration Rubric

	Emerging	Developing	Proficient	Extending
Gathering/O rganizing Research & Evidence (Note Sheet)	 Attempts to identify reliable, appropriate and accurate historical evidence to explain larger immigration narrative Notes are not in written in own words 	 Gathers & identifies reliable, appropriate and accurate historical evidence to explain larger immigration narrative Notes are somewhat paraphrased 	 Thoughtfully gathers & summarizes reliable, appropriate and accurate historical evidence to explain larger immigration narrative Notes written in own words 	 Thoughtfully gathers & synthesizes reliable, appropriate and accurate historical evidence to explain larger immigration narrative Notes written in own words, extends beyond research with big ideas Identifies relevant and accurate main ideas and details.
Justification of Evidence (Annotated Bibliography) Each chosen source is assessed using the CRAAP test with a paragraph rationale and is accurately cited	 Evaluation is present but may not include sufficient detail/examples that fully consider the aspects of CRAAP Some or many citations not formatted accurately 	 Complete evaluation that considers the aspects of CRAAP Citations mostly accurate 	 Concise and full evaluation of a variety of aspects of CRAAP Accurate citations 	 Concise and full evaluation (with numerous well-chosen examples for rationale of chosen sources) consideration of a variety of aspects of CRAAP Accurate citations
Critical Thinking (The Final FIIm) Critical thinking in relation to guiding research questions	 Identifies surface level details regarding immigrant experience (pushes, pulls, travel, success, challenges) from the past of one immigrant group. Some of the above factors may be missing or incomplete Identifies Canadian policies and factors that affect the immigrant experience. Some examples/ connections might be incomplete or do not fully relate to immigrant group. 	 Identifies the immigrant experience (pushes, pulls, travel, success, challenges) from the past of one immigrant group Identifies Canadian policies and factors that affect the immigrant experience 	 Shows an understanding how the immigrant experience (pushes, pulls, travel, success, challenges) compares across time of one immigrant group across time (past and present) identifies a variety of Canadian policies and factors that affect the immigrant experience 	 Shows a clear and full understanding of how the immigrant experience (pushes, pulls, travel, success, challenges) compares across time of one immigrant group across time (past and present) Critically assesses how Canadian policies or local communities affect the experience of immigrants (eg. discriminatory policies, historical wrongs, attitudes, apology and reparation, support organizations/ programs)

Film Narrative EN Rubric

	Emerging	Developing	Proficient	Extending
Purpose and Focus Thoroughly understands the specific messages and purposes of a wide variety of text	 Knows that there is a purpose and significance of telling a migration story Includes one of the aspects of the migration story 	 Knows that there is a purpose and significance of telling a migration story Included some aspects of migration story and has an focused in on one of these aspects in their film 	 Understands the significance and purpose of telling a narrative of migration and shows this through their tone choice, and film techniques Included all 3 aspects of the migration story and has an in depth focus on one of these aspects in their film 	 Thoroughly the significance and purpose of telling a narrative of migration and shows this through their tone choice, and film techniques Included all 3 aspects of the migration story and has an in depth focus on one of these aspects in their film
Narrative Style Critically evaluates the impact of textual elements on the audience)	 Understands that there is an audience and chooses a style Has a conclusion 	 Understands that there is an audience of their film, and intentionally chooses style that fits both their narrative and their purpose of their film. Has a conclusion 	 Recognizes the audience of their film, and intentionally chooses style that fits both their narrative and their purpose of their film. Has a conclusion and message for their audience 	 Recognizes the audience of their film, and intentionally chooses a consistent style that fits both their narrative and their purpose of their film. Has a clear conclusion and message for their audience
Voice & Connection to Self Responds to texts by making meaningful connections which enrich understanding	Can make simple connections of their ancestor's migration to their life today	 Can make simple connections of their ancestor's migration to their life today and their own cultures and traditions Shows a connection in the film 	 Can make connections of their ancestor's migration to their life today and their own cultures and traditions Demonstrates these connections in the film 	 Can make meaningful connections of their ancestor's migration to their life today and their own cultures and traditions Demonstrates these connections consistently throughout the film
Symbolism Thoughtfully and creatively uses forms and genres for clear purposes	An artefact is included in their film and shows some purpose to the narrative	An artefact is included in their film and shows some purpose to the narrative	One artefact is included in their film and have and in depth direction and purpose to the narrative	Multiple artefacts are included in their film and have an in depth direction and purpose to the narrative

Significance Paragraph EN Rubric

	Emerging	Developing	Proficient	Extending
Purpose & Significance Thoroughly understands the specific messages and purposes of a wide variety of text	Knows that there is a purpose and significance of telling a migration story	Knows that there is a purpose and significance of telling a migration story	Understands the significance and purpose of telling a narrative of migration and shows this through their tone choice, and film techniques	Thoroughly understands the significance of telling a narrative
Structure & Evidence Demonstrates excellent structure, style and incorporation of evidence	With support and scaffolding, is working towards structured and supported writing	Working towards clear structure, style and use of evidence	Demonstrates clear structure, style and use of evidence	Demonstrates excellent structure, style and incorporation of evidence
Grammar and Spelling Consistently edits writing to improve clarity, impact and effectiveness	 Edits with teacher/peer support to improve organization and grammar With support, can identify errors in grammar and spelling 	 Edits with teacher/peer support to improve clarity Working toward identifying errors in grammar and spelling that distract the reader 	 Edits writing to improve clarity and impact Clear grammatical and writing conventions 	 Consistently edits writing to improve clarity, impact and effectiveness Effective use of grammatical and writing conventions