An Analysis

of Job Burnout Risks

and Symptoms

in Health Care.

For: Department Managers

MDR

Lab

Kelowna General Hospital

Kelowna, B.C.

By:

Alicia DeGelder

English 301 student

April 4, 2019

AN ANALYSIS Table of Contents

Table of Contents 2
Abstract
Introduction
Data Section
What is job burnout
Symptoms of job burnout
Risk factors for job burnout
Steps to Wellness – How to combat burnout7
What can individuals do?
What can employers do?
Survey Data and Analysis
Survey7
Data and Interpretation
Summary of IH Provided Resources Available14
For employees14
For employers14
Conclusion14
Summary of Findings14
Recommendations
References

Constant daily stressors, if unaddressed, can lead to symptoms of burnout. The most prevalent and measurable symptoms include exhaustion and disengagement. Employees whose symptoms are not dealt with can have higher levels of absenteeism causing unnecessary strain on the department.

A survey was sent to employees in MDR and the Lab, identifying risk factors, current levels of burnout and personal activities (including physical activity, sleep, and self-care practices). Of the 6 most common risk factors, the top two as identified in the survey were high workload and lack of autonomy.

The Burnout inventory showed a relatively even spread of engagement to disengagement in survey respondents, but a high prevalence of exhaustion.

Due to the high levels of exhaustion and high identification of two risk factors, the following recommendations are made:

- 1. Identify the issues/symptoms
- 2. Identify the problem areas
- 3. Address the issues/share with staff/provide information/be open and honest
- 4. Work as a team and utilize available resources to come up with creative solutions to dealing with risk factors.

an analysis Introduction

Prolonged exposure to daily work stressors can negatively affect an individual and if not addressed, can lead to burnout. Burnout includes characteristic signs of physical and mental exhaustion and disengagement. Mental and Physical symptoms can affect an employee's productivity and absenteeism; A 2013 Canadian report noted that Canadian companies lost an estimated \$16.6 billion in productivity per year due to workers calling in sick, as a result of mental health issues (Stewart). A natural consequence of high absenteeism is working short-staffed in the departments – employees are expected to do the work of two or sometimes three different employees. This then creates an environment high in stress, causing a self-perpetuating phenomenon. Fortunately, identifying risk factors and subsequent symptoms of burnout allows for the environment to be modified and allows staff to begin to grow into a place of engagement.

An online survey was sent out the employees working in MDR and the Lab which asked questions pertaining to common risk factors and symptoms of burnout, as well as personal activities that are known to aid in stress relief. In order to measure rates of exhaustion and disengagement, the Oldenburg Burnout Inventory, which is an accepted alternative to the commonly used Malasch Burnout Inventory (Halbesleben, 48), was incorporated into the survey.

This report will highlight common risk factors that have been identified in MDR and Lab and will provide an examination of the data provided by employees via the burnout survey. Based on the collected data and subsequent analysis, the conclusion of the paper will offer an overview and recommendations on how to proceed.

an analysis Data Section

What is job burnout

Burnout is described as a "a state of physical or emotional exhaustion that also involves a sense of reduced accomplishment and loss of personal identity" (Mayo Clinic Staff). In short, burnout is disengagement of an employee – they no longer gain any satisfaction from their work and it may suffer as a result.

Symptoms of job burnout

Burnout symptoms are typically classified into three categories: Exhaustion, Disengagement and reduced personal accomplishment (Halbesleben, 33). Symptoms may include, but are not limited to:

1. Exhaustion

- Chronic fatigue
- Insomnia
- The feeling of having "nothing left to give"
- Absentmindedness/forgetfulness

2. Disengagement

- Cynicism
- Isolation
- Detachment

3. Reduced personal accomplishment

- Reduction in performance or ability
- Irritability
- Lack of accomplishment
- Feelings of hopelessness

Burnout was also found to be a significant predictor of physical symptoms such as diabetes, heart disease, GI issues and respiratory issues. (Salvagioni, 1)

AN ANALYSIS Risk factors for job burnout

- 1. Work overload
 - Not enough time to complete a task
 - Understaffed; employee is expected to work on more than one task
 - Do not have the tools needed to complete the job
 - Employee does not have the skills to perform or complete the task

2. Lack of control

- Staff have no autonomy or say in how to structure their day/environment
- Employees feel their voices or opinions are not considered
- Feelings of being "micromanaged"

3. Insufficient reward

- Not feeling personally satisfied by the work
- Feeling of putting more in than one is getting in return
- The sentiment that, "I don't get paid enough for this"

4. Absence of fairness

- Inequality in workload or pay
- Seeming 'favoritism' among employees
- Poor resolution of conflict scenarios

5. Lack of community

- Incoherent community
- Negative work culture
- Feeling unsupported
- Lack of trust in management/supervisors

6. Conflicting values

• Personal values are not aligned with company values

Steps to Wellness - How to combat burnout

What can individuals do?

- 1. Identify the problem: This is a crucial first step before creating any actionable steps towards fixing a problem.
- 2. Sleep: Sleep is important for both mental and physical well-being and 7-8 hours is recommended per night for adults.

Some tips to help sleep:

- Shut off all electronics an hour prior to sleeping
- Have a warm cup of tea or water before bed to help relax
- Invest in black-out curtains if outside light is a problem
- Do not keep cells phones directly beside the bed at night
- Natural sleeping aids such as Melatonin or CBD oil may be used upon advisement by a doctor or pharmacist
- 3. Exercise: Cardiovascular exercise has been shown to decrease symptoms of burnout. Regular exercise will also contribute to better sleep.
- 4. Try mindfulness techniques: Activities such as yoga, meditation, journalling or even walking can improve mental clarity and aid in calming the body.
- 5. Seek help or guidance: Talk to trusted friends or family members or seek the help of a professional, such as a counsellor.

What can employers do?

- 1. Identify risk factors: Identify areas of improvement and create steps to eliminate or help employees deal with common risk factors, as outlined above.
- 2. Encourage engagement: One of the characteristics of burnout is disengagement, try to move to a place of engagement with staff. Engagement is described as a "persistent, persuasive and positive affective-motivational state of fulfillment in employees."
- 3. Be honest and open with employees.

Survey Data and Analysis

Survey

A survey was sent out to 130 employees in the MDR and Lab departments. A total of 45 surveys were returned and 2 surveys were discarded due to unanswered questions (n=43).

Part 1:

- Identifying work environment (department, title, hours worked, etc.)

Part 2:

- 7 questions identifying common risk factors

Part 3:

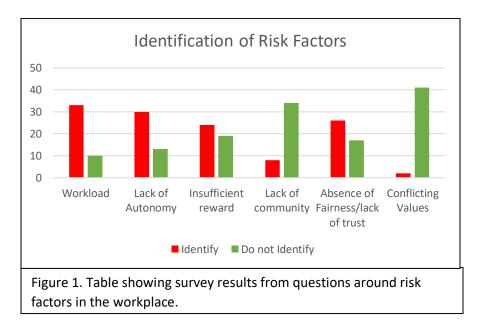
- 16 questions identifying levels of burnout (disengagement and exhaustion)
- This section was taken directly from the Oldenburg Burnout Inventory (Demerouti, 222) which measures levels of disengagement and exhaustion.

Part 4:

- 7 questions identifying participation in activities that may mitigate risks of burnout (sleep, physical activity, self-care etc.)

Data and Interpretation

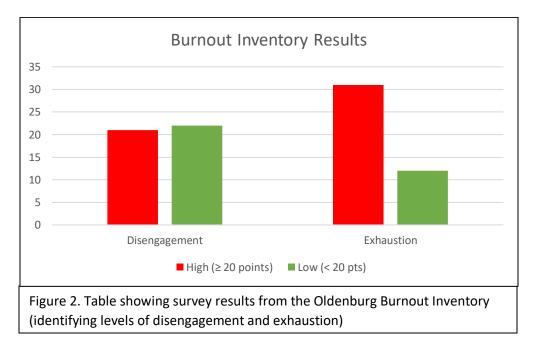
7 questions were formulated to identify which, if any, of the 6 common risk factors employees feel they are currently experiencing in the workplace. Figure 1 shows the data from these questions.



As seen in the graph, the most prevalent risk factors include high workload and lack of autonomy. The lowest identified risk factors included conflicting values and lack of

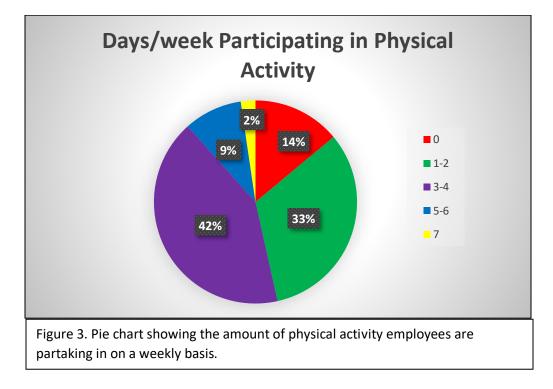
community; survey participants take great pride in their jobs and seem to have a great rapport with colleagues.

The Oldenburg burnout inventory was used to measures levels of exhaustion and disengagement in employees. The lowest possible score is 8 (lowest level of burnout) and the highest possible score is 32 (highest level of burnout) with 20 points being the midpoint. Using this point scale, twenty points and over is classified as "high" and less than 20 points is "low. A summary of results can be seen in figure 2.

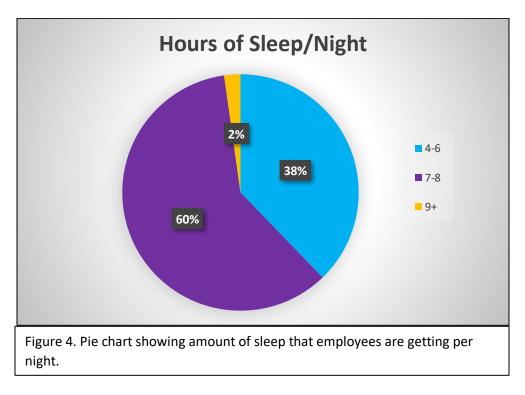


High levels of exhaustion (72%) are identified in the workplace and there was a relatively even distribution in scores measuring disengagement.

7 questions were asked around personal habits or self-care routines that may mitigate risk of burnout. Physical activity is a great way to improve overall health. Respondents were asked to identify how many days a week they participated in a physical activity for greater than 20 minutes. Results can be seen in figure 3.



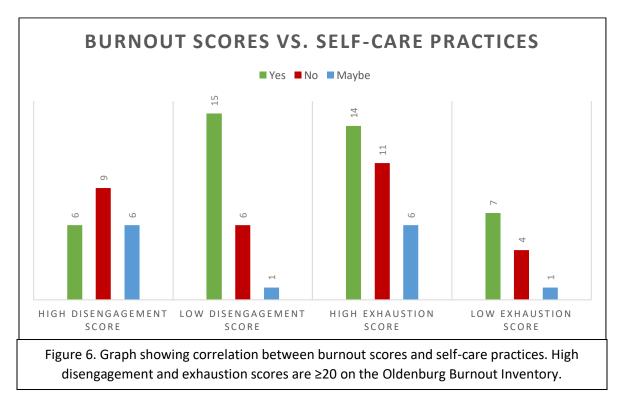
Respondents were also asked to identify how many hours of sleep they were getting per night, on average. Results are summarized in figure 4.



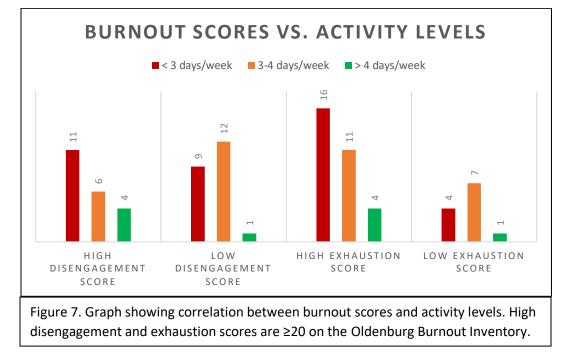
Respondents were asked to identify if they are currently participating in any self-care activities. Self-care activities are identified as practices such as mindfulness, meditation, journaling, yoga, massage etc. Results are summarized in figure 5.



Data was used to correlate any relationships between personal activities and levels of burnout. Figure 6 shows relationships between burnout scores and self-care practices.



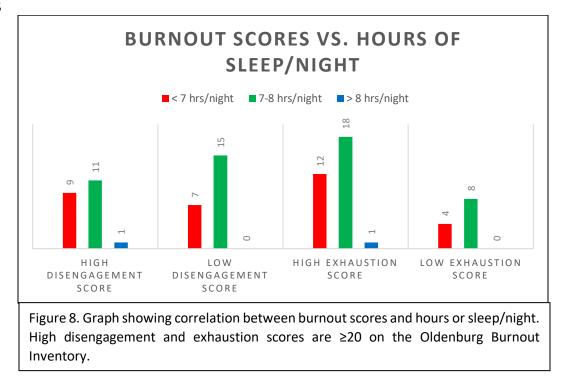
There may be some correlation between self-care activities and engagement; A high number of respondents in the low disengagement category also participate in self-care activities.



Activity levels were also compared with the burnout scores, as can be seen in figure 7.

In both the low disengagement and low exhaustion groups, a greater percentage of people participated in physical activities than in the higher scoring groups. It may also be noted that people exercising more than 4 days a week are more highly represented in the high disengagement and high exhaustion groups. This may indicate that there is an ideal midrange (3-4 days/week) for activity when it comes to combatting symptoms of burnout.

Sleep also impacts a person's ability to perform at their best. Burnout scores were contrasted with the number of hours a person sleeps per night. Results are summarized in figure 8.



There may also be a relationship between sleep and employee engagement. As seen in the graph, most employees with low disengagement scores get an average of the recommended 7-8 hours of sleep per night.

Completing the survey, respondents were asked if they would be willing to attend employer provided educational sessions pertaining to wellness. Responses are summarized in table 1.

Table 1. Responses to the question "would you be willing to attend employer provided wellness information sessions?		
	Willing to attend on own time	Willing to attend on work time
Yes	23.3%	67.4%
Yes, if compensated for my time	25.6%	n/a
no	20.9%	7.0%
maybe	30.2%	25.6%

There was very wide distribution in the numbers of employees who would be willing to attend on their own time. Most agreed, however, that they would attend on work time, with only a small percentage not willing to attend at all.

AN ANALYSIS Summary of IH Provided Resources Available

For employees

- inet > Employee Wellness
- IH library: There are many resources available to cope with stress
- See your department manager for help locating appropriate resources

For employers

- IH Library: There are many resources available for leaders
- inet > Employee Wellness > Engagement Tools for Managers: There is an extensive list of resources to facilitate employee engagement
- Spiritual Care Department can put on a presentation on ways to avoid burnout and handle stressful situations.

Conclusion

Summary of Findings

Overall, employees identified two common risk factors that are prevalent in their respective departments, high workload and lack of autonomy. The other commonly identified risk factors (lack of community, absence of fairness, insufficient reward and conflicting values) were not highly reported in this survey. Survey participants responded that most felt pride in their work and felt a strong sense of companionship with their co-workers.

The burnout inventory suggested high rates of exhaustion among employees with only about half showing symptoms of disengagement. Low rates of disengagement may be because employees take great pride in their work and are committed to high value output.

There is a possible correlation between employee engagement and self-care practices. Out of the 22 people in the low disengagement category, 68% reported that they were currently practicing self-care or relaxation activities, and 68% also reported as getting 7-8 hours of sleep per night.

Another possible relationship may be seen with physical activity. Those reporting participation in activity 3-4 days/week were highly represented in both the low exhaustion and low disengagement categories. An interesting finding is that those who exercised the most (> 4 days/week) were more highly represented in the higher burnout categories. This may suggest that a moderate activity level is best suited for combating stress.

AN ANALYSIS Recommendations

From the collected data, I have the following recommendations:

- 1. Identify the issues: From the collected data, high levels of exhaustion are reported in employees, this is one of the identifying features of job burnout.
- 2. Identify problem areas: Two main areas of concern, as identified in the survey are high workload and lack of autonomy.
- 3. Address the data with your employees: Most employees are willing to attend a wellness seminar during work time. A short presentation of the data and how to increase self-care would be beneficial for all staff.
- 4. Come up with creative solutions on how to mitigate risk factors: Work as a team with staff members to address issues together.

AN ANALYSIS References

Demerouti, Evangelina., et al. "Burnout and Work Engagement: A Thorough Investigation of the Independency of Both Constructs." *Journal of Occupational Health Psychology*, Vol. 15, No. 3, 2010, pp 209-222.

Halbesleben, R.B. *Managing Stress and Preventing Burnout in the Healthcare Workplace*. Health Administration Press. 2009.

Mayo Clinic Staff. "Job burnout: How to spot it and take action" *Mayo Clinic Adult Health.* 21 Nov. 2018. <u>https://www.mayoclinic.org/healthy-lifestyle/adult-health/in-depth/burnout/art-20046642</u>. Accessed 13 Mar. 2019.

Salvagioni, Denise., et al. "Physical, psychological and occupational consequences of job burnout: A systematic review of prospective studies." *PLOS One.* 4 Oct. 2017. <u>https://doi.org/10.1371/journal.pone.0185781</u>

Stewart, Nicole, "Missing in Action: Absenteeism Trends in Canadian Organizations". *The Conference Board of Canada*. 23 Sept 2013. <u>https://www.conferenceboard.ca/e-library/abstract.aspx?did=5780</u>. Accessed 13 Mar. 2019.